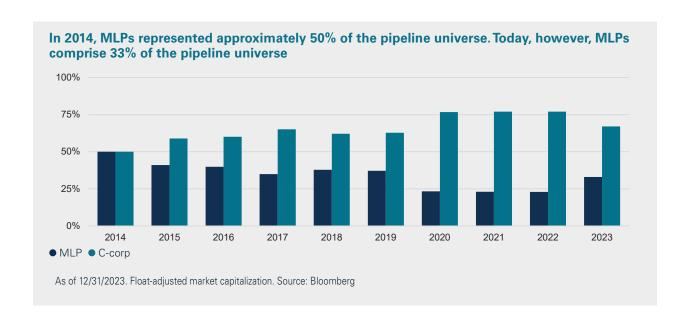


Choosing the right index for midstream energy

The midstream energy sector has undergone major changes in recent years and it's become increasingly difficult to achieve a passive diversified MLP-only portfolio. At the end of 2023, MLPs only represent approximately 33% of the total midstream market cap. Sector dynamics shifted as many simplifications/ mergers occurred, sources of capital changed, and tax changes went into effect (both broad and industry specific) and regulations continue to evolve.

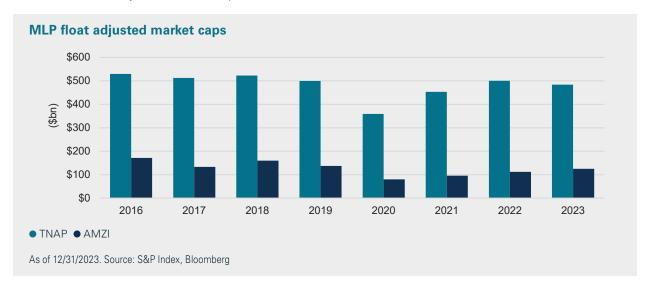
Midstream energy companies are typically structured one of two ways: as a Master Limited Partnership (MLP) with no corporate tax, or as a C-Corp, a traditional taxable corporation. At Tortoise, we're firm believers in the fundamentals of pipeline companies, regardless of the corporate structure. We think that an all-inclusive pipeline index may more accurately represent the risk/return profile sought by investors.



© 2024 Tortoise www.tortoiseadvisors.com



While MLPs have become synonymous with midstream energy, the pipeline universe is much broader. At the end of 2023, Alerian MLP Infrastructure Index (AMZI) constituents, which consists of midstream MLPs, had a market cap of \$216 billion and a float adjusted market cap of only \$125 billion. The Tortoise North American Pipeline IndexSM (TNAP), which consists of MLPs and c-corps had a market cap of \$638 billion and a float adjusted market cap of \$484 billion.



The table below highlights key characteristics between AMZI and TNAP indices.

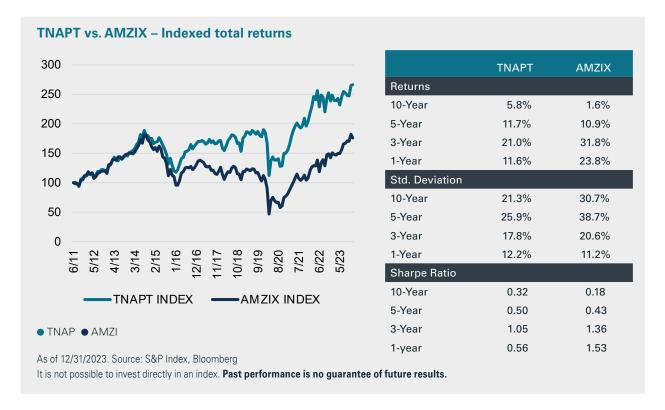
Index	TNAPT	AMZI
Market Cap	\$638 billion	\$216 billion
Float Adjusted Market Cap	\$484 billion	\$125 billion
Constituents	44	15
Top 10 Constituents	60%	89%

A quick assessment of the liquidity of the MLP asset class can further emphasize the relative size of the space in 2023. Based on existing AMZI constituents, and assuming 25% of volume is reasonable, approximately \$157 million is tradeable in a single day based on the liquidity of the individual AMZI constituents. With more than \$12.5 billion in passively managed MLP products there is significant potential risk and enhanced volatility since even only 2-3% of the money coming out could very easily create a liquidity event.

We believe there is more to midstream energy investing than just MLPs, and TNAP is our representation of the complete midstream universe. With 44 names in TNAP compared to only 15 names in the AMZI, investing in the broad midstream sector can provide a more diversified portfolio with less concentrated exposure and more market cap.



In addition to the benefits provided by a larger and more diversified universe, midstream indices with a broader strategy have historically provided better returns, lower volatility and thus better risk-adjusted returns.



While current valuations and strong market fundamentals are attracting investors into the midstream space, we think it's important to pay attention to the changing dynamics and how it might affect indices and the passive products that track them. A product with broader midstream exposure has historically provided investors greater diversification, lower volatility and higher total and risk-adjusted returns.



Disclosures

The characteristics provided for the index are illustrative of the characteristics of an asset class and are not indicative of the performance of any investment product. The historical data of the index prior to its inception date was calculated on the same basis on which the index is currently calculated. Past characteristics are no guarantee of future results. It is not possible to invest directly in an index.

This data is provided for informational purposes only and is not intended for trading purposes. This document shall not constitute an offering of any security, product or service. The addition, removal or inclusion of a security in the index is not a recommendation to buy, sell or hold that security, nor is it investment advice. The information contained in this document is current as of the publication date. While derived from sources we believe to be reliable, we make no representations with respect to the accuracy or completeness of these materials and will not accept responsibility for damages, direct or indirect, resulting from an error or omission in this document. The methodology involves rebalancing and maintenance of the index that is made periodically during each year and may not, therefore, reflect real time information.

The Tortoise North American Pipeline IndexSM (the "Index") is the exclusive property of TIS Advisors, which has contracted with S&P Opco, LLC (a subsidiary of S&P Dow Jones Indices LLC) to calculate and maintain the Index. The Index is not sponsored by S&P Dow Jones Indices or its affiliates or its third party licensors (collectively, "S&P Dow Jones Indices"). S&P Dow Jones Indices will not be liable for any errors or omission in calculating the Index. "Calculated by S&P Dow Jones Indices" and its related stylized mark(s) are service marks of S&P Dow Jones Indices and have been licensed for use by TIS Advisors and its affiliates. S&P® is a registered trademark of Standard & Poor's Financial Services LLC ("SPFS"), and Dow Jones® is a registered trademark of Dow Jones Trademark Holdings LLC ("Dow Jones"). No portion of this publication may be reproduced in any format or by any means including electronically or mechanically, by photocopying, or by any other form or manner whatsoever, without the prior written consent of Tortoise.

The Alerian MLP Index is the leading gauge of energy Master Limited Partnerships (MLPs). The capped, float-adjusted, capitalization-weighted index, whose constituents represent approximately 85% of total float-adjusted market capitalization, is disseminated real-time on a price-return basis (AMZ) and on a total-return basis (AMZX). The Alerian MLP Infrastructure Index is a composite of energy infrastructure Master Limited Partnerships (MLPs). The capped, float-adjusted, capitalization-weighted index, whose constituents earn the majority of their cash flow from midstream activities involving energy commodities, is disseminated real-time on a price-return basis (AMZI) and on a total-return basis (AMZIX). Energy Select Sector SPDR Fund (XLE) tracks a market-cap-weighted index of US energy companies in the S&P 500. The S&P 500 Index is an unmanaged, market-value weighted index of stocks that is widely regarded as the standard for measuring large-cap U.S. stock market performance.

For additional information on TNAP, please call 844-TR-INDEX (844-874-6339) or visit www.tortoiseadvisors.com. For more information on AMZ or AMZI, visit www.alerian.com.

It is not possible to invest directly in an index. Management fee, transaction costs and expenses are not reflected in index returns.